

KTM 790 Adventure Rear Spindle Bobbin

Installation Instructions

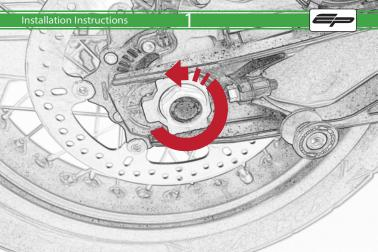
Installation Instructions

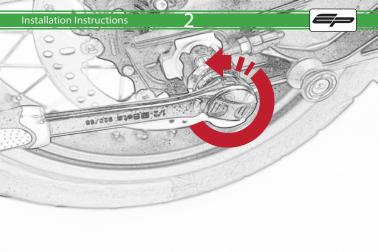


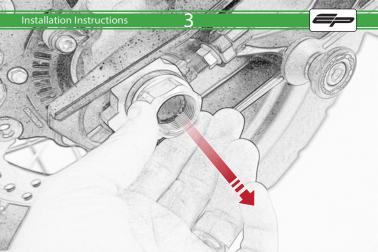
Kit Contents PRN014517

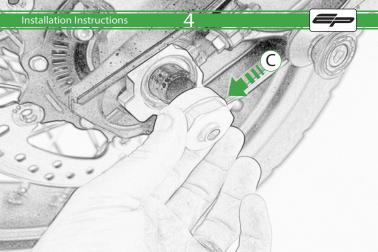
- A 1 x Spindle
- B 1 x SpacerC 1 x Spindle Nut
- D 2 x Bobbin head
- © 2 x M8 Washer
- © 2 x M8 Nut

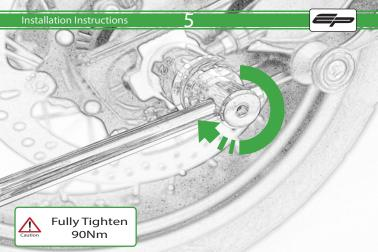


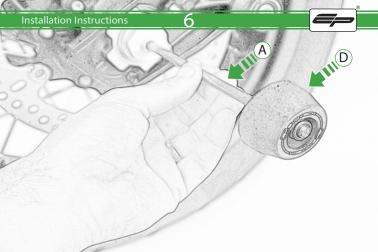


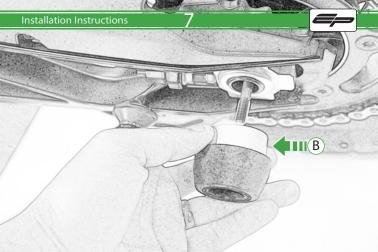


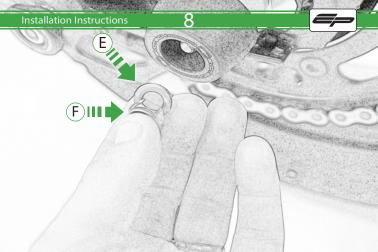


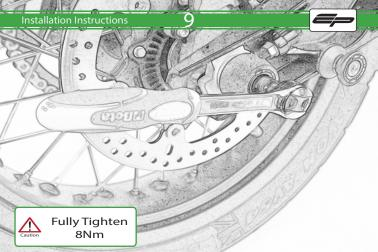
















It is recommended that periodic inspections are made to ensure that all bolts are tightend to the specified torque settings.

Should the bike be involved in an accident a thorough inspection should be made and any components that have taken an impact, no matter how small, be replaced





www.evotech-performance.com