

Suzuki GSXR1000 Crash protection

Installation Instructions

Installation Instructions

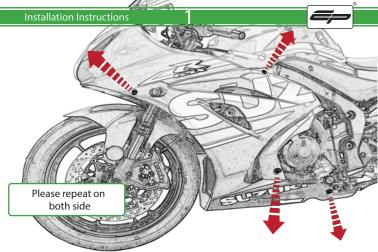


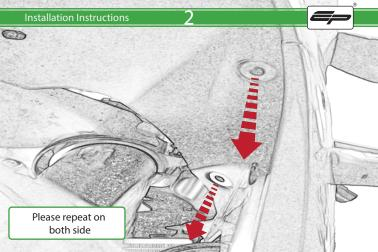
Product No: PRN013581 Kit Contents

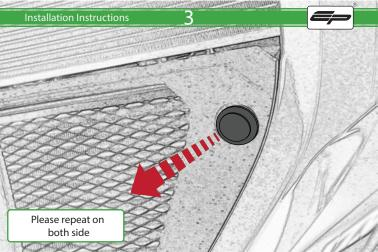
- 1 x L/H Bracket
- 1 x R/H Bracket
- © 1 x Bobbin Spacer (Shortest)
- 1 x Bobbin Spacer (Longest) 1 x Neoprene (Large)
- F 1 x Neoprene (Medium)
- © 1 x Neoprene (Small)
- (H) 1 x M10 x 60 x 1.25 Caphead Bolt

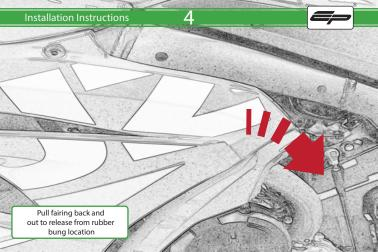
- ① 1 x M10 x 55 x 1.25 Caphead Bolt
- 2 x M6 x 45 Caphead Bolts
- (K) 2 x M12 x 75 x 1.25 Caphead Bolt
- 2 x M12 Washers M 2 x Polyurathane Washers
- N 2 x Bobbin Heads

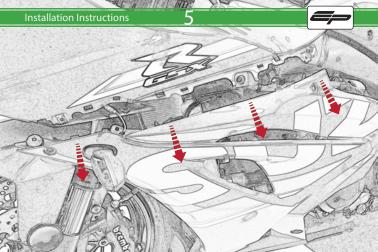


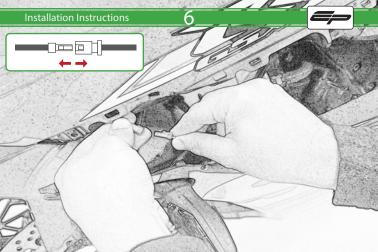


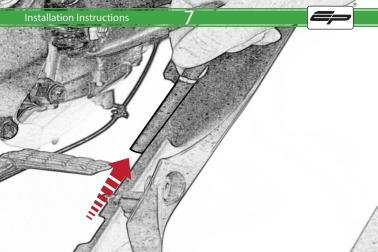


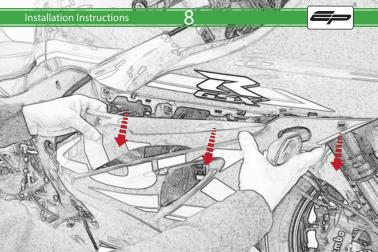


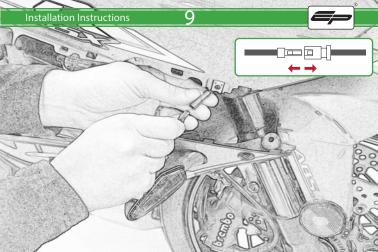


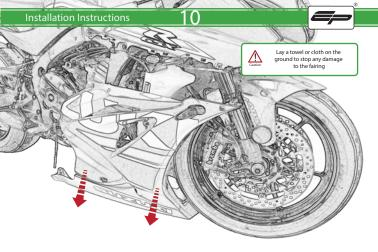


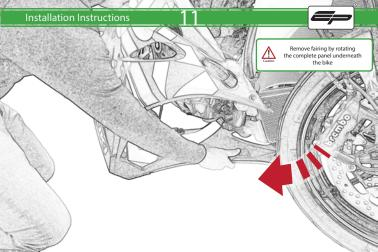


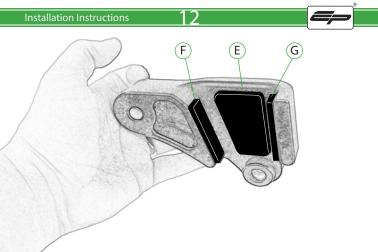


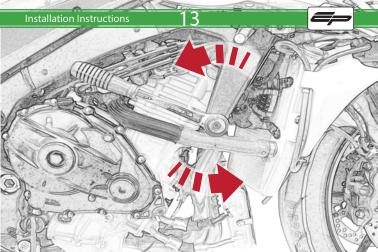


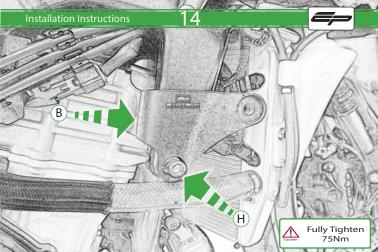


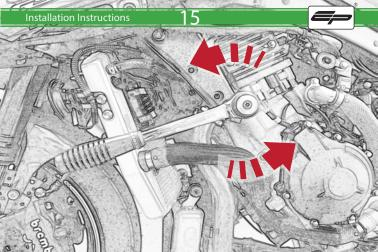


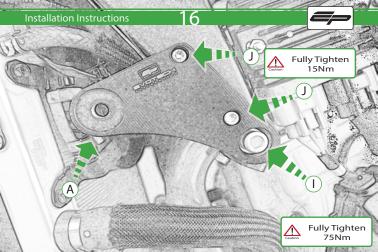


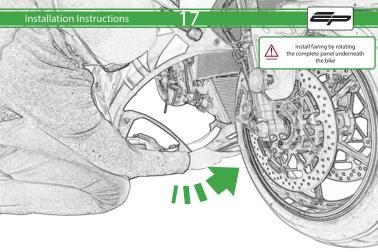


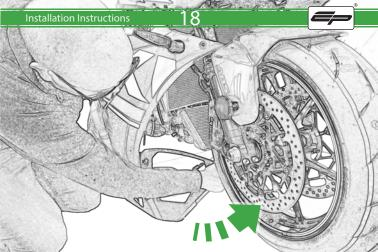








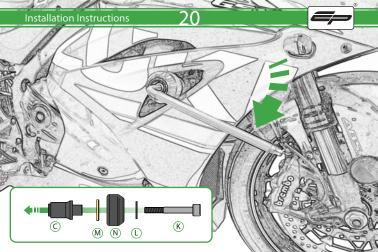


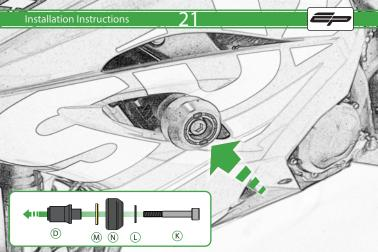




Reverse Stages



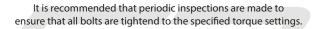








LESSENTIAL CHECKS 🅂



Should the bike be involved in an accident a thorough inspection should be made and any components that have taken an impact, no matter how small, be replaced







www.evotech-performance.com