

**Installation Instructions** 



## SUZUKI SV 650 2016 CRASH PROTECTION

Product Reference - 13170

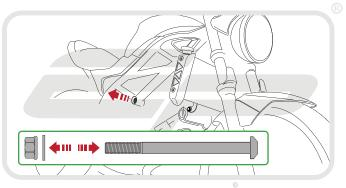
## Kit Contents

- A 1 x M12 Spindle
- B 2 x Bobbin Spacers
- © 2 x Bobbin Heads
- © 2 x Impact Absorbing Washers
- © 2 x M12 Nuts
- F 2 x M12 Washers





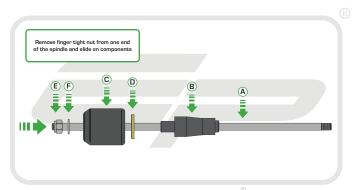








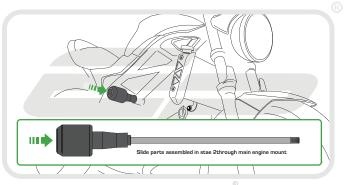








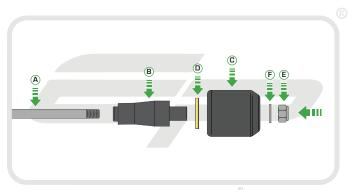






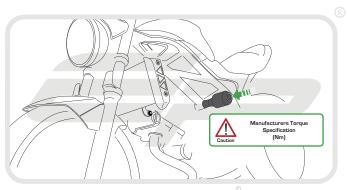
















It is recommended that periodic inspections are made to ensure that all bolts are tightend to the specified torque settings.

Should the bike be involved in an accident a thorough inspection should be made and any components that have taken an impact, no matter how small, be replaced





www.evotech-performance.com