

Honda CBR1000RR-R / SP

Rear Spindle Bobbins

Installation Instructions

Installation Instructions

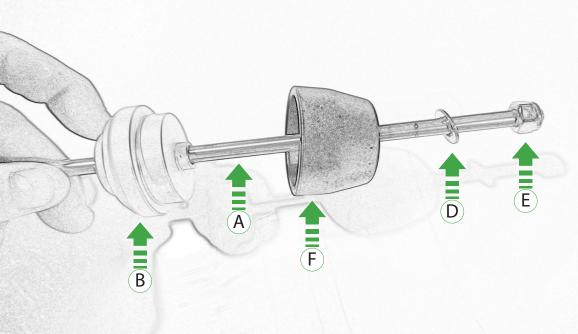



Kit Contents PRN014765


- A 1 x Spindle Shaft
- **B** 1 x Left-hand Aluminium Spacer
- © 1 x Right-hand Aluminium Spacer
- D 2 x M8 Washer
- **E** 2 x M8 Nyloc Nut
- © 2 x Nylon Bobbin Heads




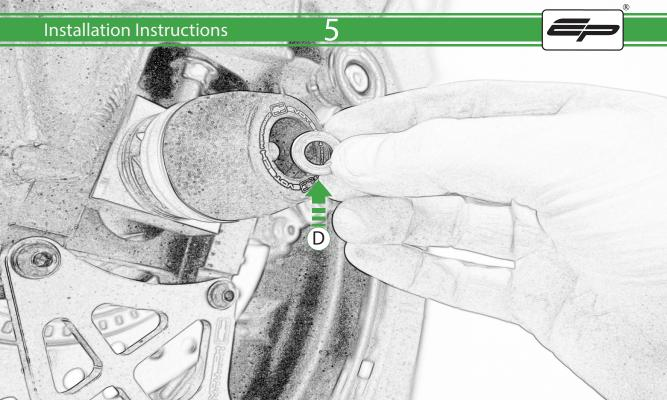


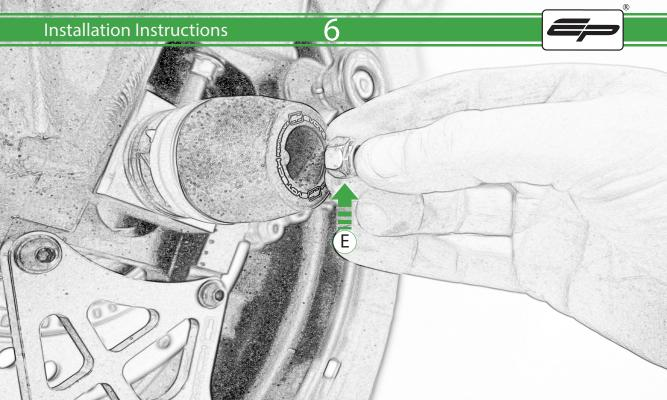


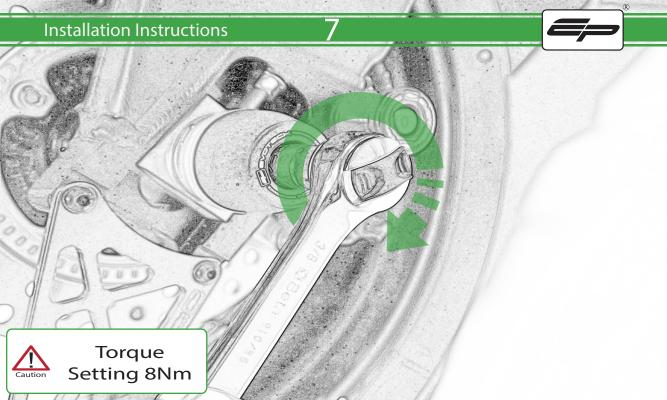



















It is recommended that periodic inspections are made to ensure that all bolts are tightend to the specified torque settings.

Should the bike be involved in an accident a thorough inspection should be made and any components that have taken an impact, no matter how small, be replaced





www.evotech-performance.com