

Kawasaki H2 SX Crash Protection

**Installation Instructions** 

## Installation Instructions



## Kit Contents PRN013968

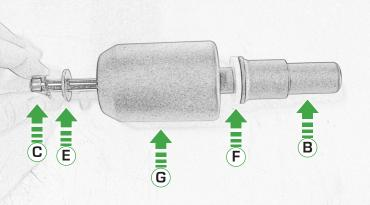
- A 1 x L/H Bobbin Spacer (Longest Spacer)
- ® 1 x R/H Bobbin Spacer (Shortest Spacer)
- © 1 x M10-120 x 1.25 Caphead
- © 1 x M10-130 x 1.25 Caphead
- © 2 x M10 x Washer
- © 2 x Polyurathane Washer
- © 2 x Large Bobbin Head








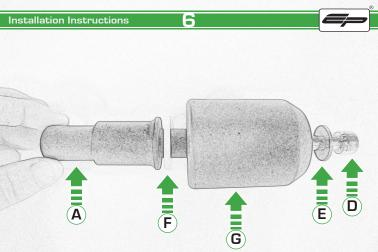


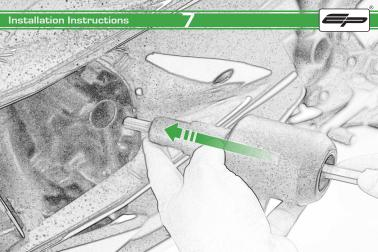


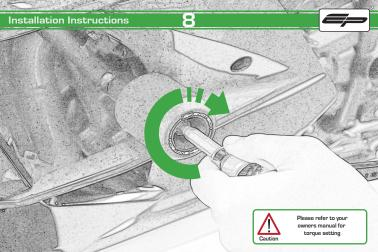
















## A ESSENTIAL CHECKS



It is recommended that periodic inspections are made to ensure that all bolts are tightend to the specified torque settings.

Should the bike be involved in an accident a thorough inspection should be made and any components that have taken an impact, no matter how small, be replaced





www.evotech-performance.com