

Kawasaki Z400 Quad Lock Sat Nav Mount

**Installation Instructions** 

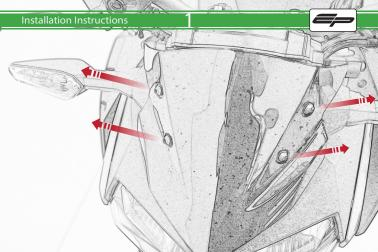
## Installation Instructions

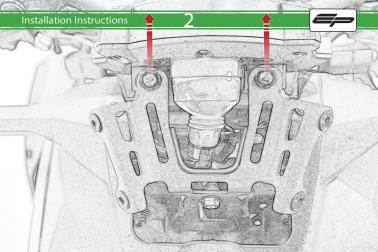


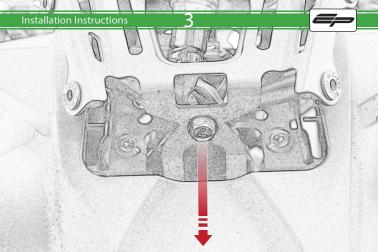
## Kit Contents PRN014441-014535

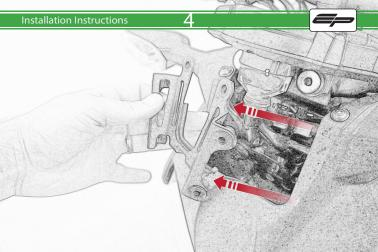
- (A) 1 x Main Bracket
- 1 x Adaptor Plate
- © 1 x Quad Lock Mount
- D 1 x P-clips (No.1)
- E 1 x P-clips (No.2)
- © 1 x P-clips (No.3)
- © 1 x P-clips (No.4)
- H 2 x M4 x 6mm Black Button Head Bolts
- ① 3 x M5 x 12mm Black Button head Bolts










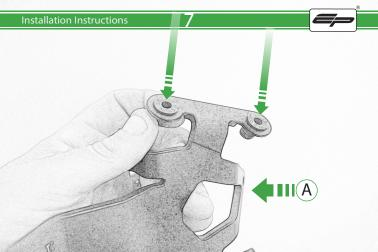


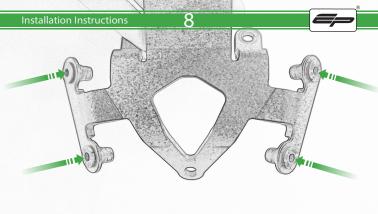












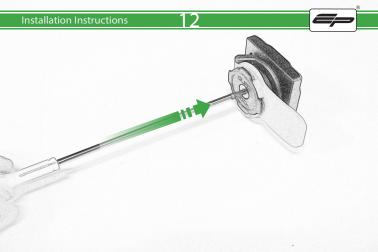





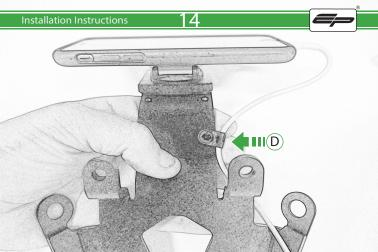


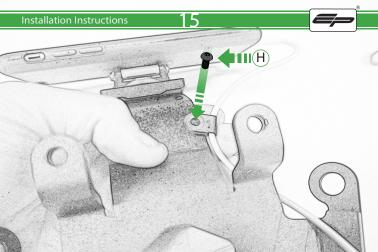


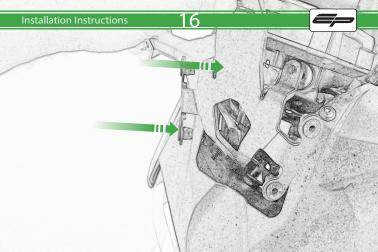


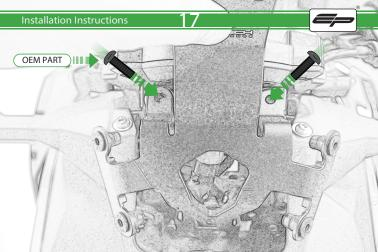


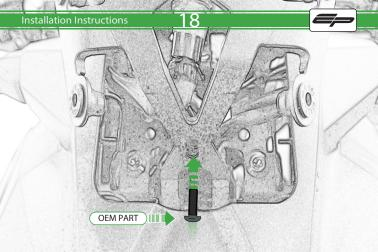


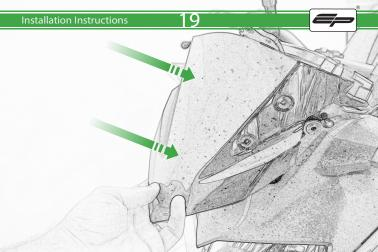


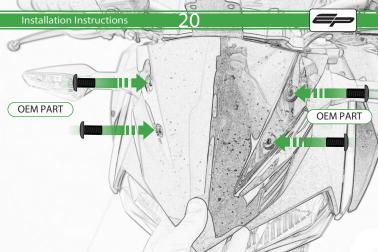
















It is recommended that periodic inspections are made to ensure that all bolts are tightend to the specified torque settings.

Should the bike be involved in an accident a thorough inspection should be made and any components that have taken an impact, no matter how small, be replaced





www.evotech-performance.com